FINANCIAL REPORT 2021



FINANCIAL REPORT 2021 16 June 2022

Dear President, Ladies and Gentlemen and Members of Honour, Ladies and Gentlemen and Members of the Executive Committee, Ladies and Gentlemen and Presidents of Federations, Ladies and Gentlemen and Congress participants,

I am pleased to submit for your approval the balance sheet and income statements for the financial year 2021 (1 January to 31 December), together with the budget for 2023 (1 January to 31 December).

1. INCOME STATEMENT

SUMMARY

The revenue and expenditure accounts for the financial period submitted for your approval show a difference in revenues compared to expenses of **CHF 12,630,019** from capital, and capital of **CHF 37,018,011**.

EXPENSES

| Total administrative and financial expenses: | | | | | | | | |
|---|-----|--------------------|-------|------|---------------|--|--|--|
| | CHF | <u>2,967,976</u> ; | 1.39 | % | below budget. | | | |
| 1) Payroll expenses | CHF | 1,418,664 ; | 4.14 | % | below budget. | | | |
| 2) Administrative expenses | | 415,000 ; | 12.63 | % | below budget. | | | |
| The main categories are: | | | | | | | | |
| Office rental | CHF | 121,741 | | | | | | |
| • Fees | CHF | 64,339 | | | | | | |
| Translation services | CHF | 88,951 | | | | | | |
| Information technology | CHF | 33,467 | | | | | | |
| Various insurances | CHF | 48,481 | | | | | | |
| 3) Organization of the FIE Congress in Lausanne | | | | | | | | |
| | CHF | 588,835; | 47.20 | % ov | er budget. | | | |

All costs of the 2021 congress in Lausanne were borne by the FIE, which explains the budget overrun.

| <i>4)</i> Bureau and Executive Committee (meetings) | CHF | 163,155 ; | ; 14.12 | % below budget. | | | | |
|---|--|----------------------------|----------------|-----------------|--|--|--|--|
| The main categories are: | | | | | | | | |
| Executive Committee meetings Executive Committee travel expenses Executive Committee per diem | CHF CHF CHF | 82,842 49,383 17,961 | | | | | | |
| 5) Executive Committee and personnel | travel expe | nses (WCH) | | | | | | |
| | CHF | 48,202 ; | ; 3.59 | % below budget. | | | | |
| <i>6)</i> Commissions and Councils | CHF | 4,011 ; | ; 91.97 | % below budget. | | | | |
| Including | | | | | | | | |
| Refereeing Commission | CHF | 2,084 | | | | | | |
| Special Commission | CHF | 1,927 | | | | | | |
| 7) Antidoping management services, ou | It-of-compe | tition testing and i | promoting anti | idoping | | | | |
| | CHF | 187,953 ; | | | | | | |
| Total financial expenses: | <u>CHF</u> | <u>39,104</u> ; | ; 2.24 | % below budget. | | | | |
| Foreign exchange losses | CHF | - | | | | | | |
| Financial expenses | CHF | 15,588 | | | | | | |
| Depreciation & amortisation | CHF | 23,516 | | | | | | |
| Provisions/losses on receivables | CHF | - | | | | | | |
| Total expenses for the Sport departme | ent: | | | | | | | |
| | CHF | <u>1,739,288</u> ; | ; 47.34 | % below budget. | | | | |
| 1) Subsidies to the Confederations | CHF | 240,000 ; | ; | within budget. | | | | |
| 2) Equipment for the Federations | CHF | 557,339 ; | 7.11% | below budget. | | | | |
| • Africa | CHF | 125,423 | | 23 federations | | | | |
| Americas | CHF | 132,592 | | 25 federations | | | | |
| • Asia | CHF | 126,512 | | 24 federations | | | | |
| • Europe | CHF | 159,097 | | 25 federations | | | | |
| • Oceania | CHF | 13,715 | | 3 federations | | | | |
| One hundred national federations benefit | One hundred national federations benefited from the equipment aid programme. | | | | | | | |
| 3) Schools, training for Fencing Masters | S | | | | | | | |
| | CHE | 100 561 . | 07 50 | % balow budget | | | | |

| CHF | 100,561 ; | 87.58 % | below budget. |
|-----|-----------|---------|---------------|

| Africa | CHF | 95,452 |
|------------|-----|--------|
| • Americas | CHF | - |
| • Asia | CHF | - |
| • Europe | CHF | 697 |
| • Oceania | CHF | 4,412 |

Africa receives 94.91% of the training budget.

4) World Championships training camp **CHF**

For health reasons related to Covid-19, there was no training camp.

| 5) Refereeing: examinations, seminars, bonuses | | | | | | | |
|--|--|-----|---------|---|-------|---|---------------|
| | | CHF | 235,061 | ; | 49.98 | % | below budget. |
| | Assistance to the Federations 1+1+1) | CHF | 260,542 | ; | 45.72 | % | below budget. |
| | <i>)</i> Juniors/Cadets World Championships | CHF | 145,890 | ; | 21.57 | % | over budget. |
| |) Veterans World Championships | CHF | - | | | | |

The Veterans World Championships that were to be held in the United States were cancelled, no costs were incurred.

| 9) Grand Prix, World Cups, Zonal Chan | npionships CHF | 49,756 ; | 33.65 | % | below budget. | | | | |
|--|---|--|-------|---|---------------|--|--|--|--|
| The budget was not spent as only the las | The budget was not spent as only the last zonal qualifiers were held. | | | | | | | | |
| 10) Service providers | CHF | 36,041 ; | 63.95 | % | below budget. | | | | |
| 11) Athlete careers programme | CHF | - | | | | | | | |
| 12) Confederation Sport Directors | CHF | 72,000 ; | 40.00 | % | below budget. | | | | |
| 13) Projects | CHF | 42,098 ; | 61.02 | % | below budget. | | | | |
| Total expenses for the Communication | n/Marketing/TV CHF | <u>department:</u> <u>1,219,295</u> ; | 56.32 | % | below budget. | | | | |
| 1) Video portal/Digital content/Website | CHF | 139,175 ; | 53.60 | % | below budget. | | | | |
| Digital content/Video portalWebsite | CHF CHF | 125,886 13,289 | | | | | | | |
| 2) Magazines | CHF | 67,905 ; | 54.73 | % | below budget. | | | | |

| 3) | Communication | CHF | 41,116 ; | 31.47 % | below budget. |
|----|-------------------------------|-----|-----------|---------|---------------|
| 4) | Marketing | CHF | 35,761 ; | 55.29 % | below budget. |
| 5) | Events | CHF | 110,822 ; | 78.05 % | below budget. |
| 6) | Service providers | CHF | 154,857 ; | 12.01 % | below budget. |
| 7) | TV broadcast (Eurosport, CNN) | CHF | 669,658 ; | 55.97 % | below budget. |

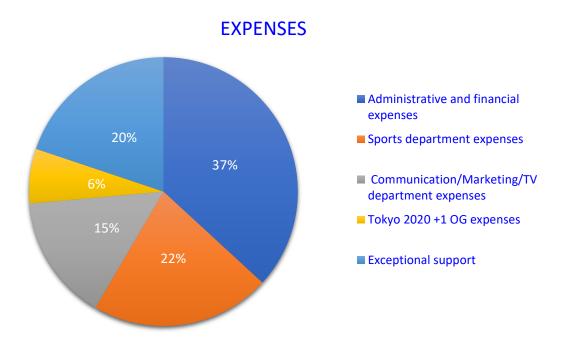
| Tot | Total costs of the 2020 Tokyo Olympic Games: | | | | | | |
|-----|--|-------------------|----------------|---|-------|---|---------------|
| | | <u>CHF</u> | <u>529,801</u> | ; | 58.97 | % | below budget. |
| 1) | Rooms (final payments) | CHF | 41,683 | ; | 62.23 | % | below budget. |
| 2) | Tickets (final payments) | CHF | - | | | | |
| 3) | Executive Committee travel expense | s to Tokyo CHF | 78,776 | ; | 21.22 | % | below budget. |
| 4) | Zonal qualifiers | CHF | - | | | | |
| 5) | Olympic Games (ITOs, etc.) | CHF | 255,953 | ; | 17.16 | % | below budget. |
| 6) | Promotion for Tokyo | CHF | 145,700 | ; | 79.18 | % | below budget. |
| 7) | Press kits | CHF | 7,689 | ; | 84.62 | % | below budget. |

The Olympic Games were postponed to 2021, so the costs associated with this section were carried forward.

| Tot | al for exceptional aid: | | |
|-----|---------------------------------------|-------------------------------|-------------------------------|
| | | <u>CHF</u> | <u>1,599,193</u> ; |
| 1) | Exceptional aid for the Lebanon feder | ration CHF | 30,000 ; |
| 2) | Exceptional aid for confederations an | d webinars CHF | 24,748 ; |
| 3) | Exceptional aid for sanitary measures | s, organisation CHF | of WC, GP, WCH 1,219,949 ; |
| 4) | Exceptional aid for athletes, equipme | nt vouchers CHF | 324,496 ; |

Total FIE expenses were CHF 8,123,611 and foreign currency amounts were revalued at CHF 46,785.

An unusual year marked by the global pandemic, in which the ratio of aid granted in the budget or exceptional, surpassed 35%.



REVENUE

| 1) | Donations: donation by the President | CHF | 6,534,500 | ; | | | |
|-------|---------------------------------------|-----|-----------|---|-------|---|---------------------|
| 2) | Revenue from the Federations - | CHF | 53,082 | ; | 21.93 | % | below budget. |
| Incl | uding: | | | | | | |
| • Pa | aid-up annual fees of the Federations | CHF | - | | | | payment exemptions. |
| • OI | ganisation fees (GP, World Cup) - | CHF | - | | | | payment exemptions. |
| • Int | ernational licences - | CHF | 24,676 | ; | | | |
| • Re | eferee examination fees - | CHF | - | | | | |
| • Ot | her revenue - | CHF | 28,406 | ; | 28.98 | % | below budget. |

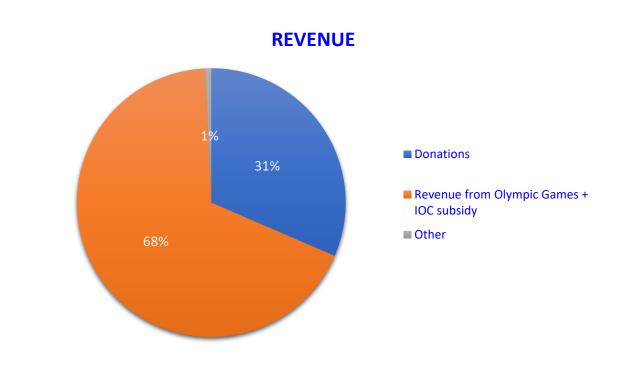
The exceptional support plan exempted the federations from paying their annual fees or the organisation fees for the 2021 World Cups and Grands Prix, as the budget was CHF 28,000.

The reduction in licence revenue is explained by the competition cancellations due to the pandemic.

| 3) | Finances and provisions | CHF | 78,452 ; | 56.90 % | over budget. |
|----|-------------------------|-----|----------|---------|--------------|
|----|-------------------------|-----|----------|---------|--------------|

| CHF | 4,247 | ; | 91.50 | % | below budget. |
|-----|---|--|---|--|---|
| CHF | 46,785 | ; | | | |
| CHF | 26,866 | ; | | | |
| CHF | 554 | ; | | | |
| CHF | 178,182 | ; | 11.87 | % | below budget. |
| CHF | 65,345 | ; | 2.76 | % | below budget. |
| CHF | 112,837 | ; | 16.41 | % | below budget. |
| CHF | 13,889,878 | ; | 7.40 | % | below budget. |
| CHF | 19,536 | ; | 75.58 | % | below budget. |
| | | | | | |
| | 19,536 - | ; | 64.48 | % | below budget. |
| CHF | - | | 100.00 | % | below budget. |
| | CHF CHF CHF CHF CHF CHF CHF | CHF 46,785 CHF 26,866 CHF 554 CHF 178,182 CHF 65,345 CHF 112,837 CHF 13,889,878 CHF 19,536 CHF 19,536 CHF 19,536 | CHF 46,785 ; CHF 26,866 ; CHF 554 ; CHF 178,182 ; CHF 65,345 ; CHF 112,837 ; CHF 13,889,878 ; CHF 19,536 ; CHF 19,536 ; CHF - - | CHF 46,785 ; CHF 26,866 ; CHF 554 ; CHF 178,182 ; 11.87 CHF 65,345 ; 2.76 CHF 112,837 ; 16.41 CHF 13,889,878 ; 7.40 CHF 19,536 ; 75.58 CHF 19,536 ; 64.48 CHF - | CHF 46,785 ; CHF 26,866 ; CHF 554 ; CHF 178,182 ; 11.87 % CHF 65,345 ; 2.76 % CHF 112,837 ; 16.41 % CHF 13,889,878 ; 7.40 % CHF 19,536 ; 75.58 % CHF 19,536 ; 64.48 % |

The total revenue was **CHF 20,753,629**; that is 1.73% over budget; our President's donation accounts for 31.48% of the FIE's income.



BALANCE SHEET: Our total capital was CHF 37,018,011

ASSETS:

Current assets:

| Cash (cash funds, bank balances and short-term bank accounts) - Stock (ties, scarves, flags) - Receivables from Federations - Other clients - Accrued income - Prepaid expenses - | CHF CHF CHF CHF CHF CHF | 35,622,316 15,824 20,971 16,739 1,253,237 67,278 |
|--|--|---|
| Total current assets: | CHF | 36,996,365 |
| Fixed assets: | | |
| 1) Tangible fixed assets - | CHF | 21,646 |
| Office and IT equipment - | CHF | 3,762 |
| Office furniture - Sports equipment - | CHF CHF | - |
| General equipment - | CHF | - 17,884 |
| 2) Financial fixed assets - | CHF | - |
| 3) Intangible fixed assets - | CHF | - |
| Total fixed assets: | CHF | 21,646 |

Total assets: CHF 37,018,011

LIABILITIES:

1) The capital as at 01/01/2021 (CHF 2,656,059) represented the FIE's financial situation at the beginning of the financial year.

The positive balance of revenue over expenses of CHF 12,630,019 was the result from the profit and loss account.

| Capital as at 31 December 2021 - Gain in the financial year - Long-term reserve - | CHF CHF CHF | 2,656,059 12,630,019 20,000,000 |
|---|--------------------------|---------------------------------------|
| Total equity was CHF 35,286,078. | | |
| 2) Suppliers and accrued liabilities | | |
| Suppliers - Accrued liabilities - Income received in advance - Other creditors - | CHF CHF CHF CHF | 236,284 1,037,346 - 458,304 |

Total short-term capital was CHF 1,731,933.

Total liabilities: CHF 37,018,011

I warmly thank our CEO Nathalie Rodriguez, who always manages to rise to even the most complicated challenges; it looks easy, but it is far from so.

Thanks also go to our Accounting Manager Sandra Baroni, whose professionalism we have become used to and who never disappoints us.

Ferial Salhi Secretary-Treasurer

Auditors' report on the limited audit

with annual accounts at 31 December 2021 of

Fédération Internationale d'Escrime, Lausanne



Ernst & Young SA Avenue de la Gare 39a PO Box CH-1002 Lausanne Telephone: +41 58 286 51 11 Fax: +41 58 286 51 01 www.ey.com/ch

To the Congress of members of the Fédération Internationale d'Escrime, Lausanne

Lausanne, 21 June 2022

Auditors' report on the limited audit

In our capacity as auditor, we have checked the annual accounts (balance sheet, income statement and notes to the financial statements) of the Fédération Internationale d'Escrime for the financial year ending 31 December 2021.

Responsibility for drawing up the annual accounts rests with management, whereas our task is to audit those accounts. We confirm our compliance with the statutory requirements regarding approval and independence.

Our audit was carried out according to the Swiss standard relating to a limited audit. This standard requires the audit to be planned and conducted in such a way that significant anomalies in the annual accounts may be ascertained. A limited audit primarily consists of hearings, analytical audit operations and appropriate detailed checks of the documents available in the audited company. However, checks of operating flow and the internal auditing system as well as other audit operations and hearings aimed at detecting fraud or other breaches of the law do not form part of this audit.


In the course of our audit, we did not encounter anything to lead us to conclude that the annual accounts do not comply with the law (Article 957 et seq. of the Swiss Code of Obligations - CO) and statutes.

Ernst & Young SA



Alfred Widmann (Qualified Signature)

Senior Auditor (Audit Manager)



Senior Auditor

Attached

► Annual accounts (balance sheet, income statement and notes to the financial statement

LAUSANNE

BALANCE SHEET

| ASSETS | 31.12.2021 CHF | 31.12.2020 CHF |
|------------------------------|-------------------|-------------------|
| Cash funds | 37 198 | 15 071 |
| Bank balances | 35 585 118 | 18 385 706 |
| Cash | 35 622 316 | 18 400 777 |
| Receivables from Federations | 20 971 | 30 061 |
| Other short-term receivables | 16 739 | 71 718 |
| Stock | 15 824 | 18 611 |
| Accrued income (net) | 1 253 237 | 5 030 342 |
| Prepaid expenses | 67 278 | 90 691 |
| Accruals – assets | 1 320 515 | 5 121 034 |
| Current assets | 36 996 365 | 23 642 200 |
| Office and IT equipment | 3 762 | 15 106 |
| Office furniture | 0 | 184 |
| General facilities | 17 884 | 28 104 |
| Tangible fixed assets | 21 646 | 43 394 |
| Fixed assets | 21 646 | 43 394 |
| Total assets | 37 018 011 | 23 685 594 |

LAUSANNE

BALANCE SHEET

| LIABILITIES | 31.12.2021 CHF | 31.12.2020 CHF |
|---|-------------------|-------------------|
| Debts resulting from the purchasing of services | 236 284 | 481 927 |
| Other short-term liabilities (VAT payable) | 458 304 | 0 |
| Income received in advance | 0 | 4 582 |
| Accruals - liabilities | 1 037 346 | 543 026 |
| Foreign short-term capital | 1 731 933 | 1 029 534 |
| Initial capital | 2 656 059 | 6 008 385 |
| Gain in the financial year | 12 630 019 | -3 352 325 |
| Final capital | 15 286 078 | 2 656 059 |
| Reserve fund | 20 000 000 | 20 000 000 |
| Total equity | 35 286 078 | 22 656 059 |
| Total liabilities | 37 018 011 | 23 685 594 |

LAUSANNE

INCOME STATEMENT

| | Notes | 2021 CHF | 2020 CHF |
|--|------------|-------------|-------------|
| Donations | 5 | 6 534 500 | 5 000 000 |
| Net income from Federations | 6 | 53 082 | 94 247 |
| Contributions from the IOC | 8 | 178 182 | 63 231 |
| Revenue from the Olympic Games | 9 | 13 889 878 | 0 |
| Communication and marketing income | 10 | 19 536 | 125 147 |
| TOTAL INCOME | | 20 675 177 | 5 282 625 |
| Salaries | | -1 280 281 | -1 244 488 |
| Payroll taxes | | -187 237 | -143 552 |
| Other personnel expenses | | -19 204 | -2 318 |
| Payroll expenses | 1.1 + 1.11 | -1 486 722 | -1 390 358 |
| Operating expenses | 1.2 | -415 000 | -448 727 |
| Organisation of the Congress | 1.3 | -588 836 | 0 |
| Bureau and Executive Committee | 1.4 | -163 155 | -118 491 |
| Travel expenses of Executive Committee | 1.5 | -48 202 | -9 230 |
| Commissions and Councils | 1.6 | -4 011 | -8 768 |
| Antidoping | 1.7 | -187 953 | -139 416 |
| Administrative expenses | | -1 407 158 | -724 631 |
| Sports expenses | 2 | -1 739 288 | -1 972 090 |
| Communication and marketing expenses | 3 | -1 219 295 | -1 686 193 |
| Tokyo Olympic Games | 4 | -529 801 | -221 812 |
| Global Support Plan | 4Bis | -1 599 193 | -1 102 875 |
| EARNINGS BEFORE INTEREST, TAXES, DEPRECIATION AND AMORTISATION (EBITDA) | | 12 693 720 | -1 815 335 |
| Depreciation & amortisation | 1.8 | -23 516 | -15 756 |
| Release of provisions/losses on receivables | 1,10 + 7,4 | -102 495 | 1 417 |
| Foreign exchange losses (revaluation of foreign | | | |
| currency accounts from EUR/USD/JPY to CHF) | 12 | 0 | -1 591 366 |
| Financial expenses | 1.9 | -15 588 | -17 410 |
| Financial profit or loss | | -15 588 | -1 608 775 |
| Interest | 7,1 | 4 247 | 85 492 |
| Foreign exchange gain | 7 | 46 785 | 0 |
| Financial income | 7 | 51 032 | 85 492 |
| Extraordinary expenses | 4Ter | -22 743 | -4 943 |
| Extraordinary income | 7,3 | 49 609 | 5 575 |
| Extraordinary profit or loss | 4Bis + 7,3 | 26 866 | 632 |
| GAIN FOR THE FINANCIAL YEAR | _ | 12 630 019 | -3 352 325 |

LAUSANNE

NOTES TO THE ANNUAL FINANCIAL STATEMENTS AT 31 DECEMBER 2021

1. Accounting principles applied and not prescribed by law:

1.1. The 'Fédération Internationale d'Escrime' (hereinafter the "FIE") is an international non-governmental, nonprofit organisation, having the legal form of an association under Swiss law and having its registered office in Lausanne, Switzerland.

It is recognised by the International Olympic Committee (IOC) as the world governing body for fencing. The FIE lays down the rules governing the organisation of international competitions and supervises their application.

1.2. The financial statements are presented in Swiss francs (CHF) in accordance with the accounting standards governed by the Swiss Code of Obligations, the regulations and statutes of the FIE and the following accounting methods.

1.3. Items denominated in foreign currencies

Transactions in foreign currencies are converted into Swiss francs (CHF) at the exchange rate in effect at the time when they are effected. Monetary assets and liabilities denominated in foreign currencies are converted at the exchange rate in effect on the year-end date.

The rates applicable to the balance sheet below correspond to the year-end rates at 31 December 2021.

| | 31.12.2021 CHF | 31.12.2020 CHF |
|---------|-------------------|-------------------|
| EUR/CHF | <u>1,0363</u> | <u>1,0844</u> |
| USD/CHF | <u>0,9151</u> | <u>0,8828</u> |

1.4. Receivables from Federations and other short-term receivables

Receivables from Federations and other short-term receivables are recognised at their nominal value. Individual value corrections are made, with the residual balance subject to a flat-rate value correction of 5% and 10%.

1.5. Stock

Stock is valued at acquisition cost or production cost. The acquisition cost and production cost of stock are determined by the weighted cost method.

1.6. Tangible fixed assets

Tangible fixed assets are recognised on the balance sheet at their historical cost, after deduction of the accumulated depreciation. Depreciation charges are made according to the straight-line method. Any immediate depreciations are recognised within the tax deductibility limits, on the basis of a decision by the Treasurer.

Depreciation rates are set in accordance with the estimated useful life of the assets:

| | Between 2 and |
|-------------------------|---------------|
| Office and IT equipment | 3 years |
| Office furniture | 4 years |
| Sports equipment | 5 years |
| | Between 3 and |
| General facilities | 5 years |
| Media | 3 years |
| | |

2. Information and comments on the principal balance sheet and income statement items:

| .1. | Cash balances by currency | 31.12.2021 CHF | 31.12.2020 CHF |
|-----|---------------------------|-------------------|-------------------|
| | | | |
| | CHF | 8 345 387 | 1 622 488 |
| | HUF, 6,160 | 17 | 18 |
| | EUR, 6,894,450.09 | 7 144 719 | 2 056 366 |
| | USD, 21,997,058.89 | 20 129 509 | 14 673 659 |
| | JPY, 305,469 | 2 413 | 47 982 |
| | GBP, 220 | 272 | 264 |
| | | 35 622 316 | 18 400 777 |

2.2. Income statement

2.

The breakdown of the headings is provided in the attached table with the annual budget for comparison.

2.2.1 Expenses from previous years/extraordinary expenses in 2020: This concerns the waiver of fees and per diem for Rio 2016 of CHF 4,943. Income from previous years/extraordinary income in 2020: This concerns a refund of CHF 2,139 from the Movenpick hotel for the 2019 Congress and the cancellation of an invoice for medals in 2018 for CHF 3,435. Expenses from previous years/extraordinary expenses in 2021: This concerns the waiving of debt of the Federation of Canada of CHF 4,934, the transfer to the current account of the advance of the Federation of Romania of CHF 10,965 and an invoice for the World Cup in Luxembourg of March 2020 received in October 2021 of CHF 6,843. Expenses from previous years/extraordinary expenses in 2021: This concerns the reversal of the 2017 provision of FE-ITA of CHF 20,694.40, the reversal of the 2020 aid p of CHF 1,081,, the cancellation of the 2018 invoice of M Elbakry of CHF 5,209, the reversal of the 2020 and the grant for the 2020 WCH JC of CHF of the European Conf. of CHF 9,585.
A versee annual full time backgrount:

3. Average annual full-time headcount:

As an annual average, the number of full-time posts is between 10 and 20 people.

| 4. Leasing transaction and other non-cancellable long-term commitments: | 31.12.2021 CHF | 31.12.2020 CHF |
|---|-------------------|-------------------|
| Commercial lease expiring on 30 September 2026, not recognised on the balance sheet | 592 948 | 93 623 |
| | 31.12.2021 CHF | 31.12.2020 CHF |
| 5.Due to pension and welfare funds: : | 22 789 | 0 |

| 2. INCOME S | | | RY TO 31 DECEMBER 2021 | | |
|--|---------------------------|-------------------------------|---|--------------|--------------|
| | T | <u>ISS FRANCS (C</u> ENSES | | REVI | INUE |
| | Jan/Dec 2021 Jan/Dec 2021 | | | Jan/Dec 2021 | Jan/Dec 2021 |
| | Budget 2021 | Expenses 2021 | | Budget 2021 | Revenue 2021 |
| 1A. Administration | 3 010 000 | 2 849 339 | 5. Donations | 5 000 000 | 6 534 500 |
| 1.1 Payroll expenses | 1 480 000 | 1 418 664 | 5.1 Donations by the President (USD 7m) | 5 000 000 | 6 534 500 |
| 1.2 Operating expenses | 475 000 | 415 000 | | | |
| 1.3 Organisation of the Congress/participation by the President of each NF in the Congress | 400 000 | 588 836 | | | |
| 1.4 Bureau and Executive Committee | 190 000 | 163 155 | 6. Federations | 68 000 | 53 082 |
| 1.5 Executive Committee and personnel expenses for travel to the WCH | 50 000 | 48 202 | 6.1 Annual fees of Federations | - | - |
| 1.6 Commissions and Councils (meetings) | 50 000 | 4 011 | 6.2 Organisation fees | 28 000 | - |
| 1.7 Antidoping | 310 000 | 187 953 | 6.3 International licences | - | 24 676 |
| 1.8 Depreciation & amortisation | 15 000 | 23 516 | 6.4 Referee examination fees | - | - |
| 1B. Finances and provisions | | 118 637 | 6.5 Other revenue | 40 000 | 28 406 |
| 1.9 Financial expenses | 25 000 | 15 588 | | | |
| 1.10 Provisions/losses on receivables | 15 000 | 103 049 | | | |
| | 15 000 | 68 058 | | | |
| 1C. Provision for holidays and overtime | 2 202 000 | | | -0.000 | 101.107 |
| 2. Sport | 3 303 000 | 1 739 288 | 7. Finances and provisions | 50 000 | 101 195 |
| 2.1 Subsidies to the confederations | 240 000 | 240 000 | 7.1 Interest | 50 000 | 4 247 |
| 2.2 Equipment for the Federations | 600 000 | 557 339 | 7.2 Foreign exchange gain | - | 46 785 |
| 2.3 Schools, training for Fencing Masters | 810 000 | 100 561 | 7.3 Income from previous years | - | 49 609 |
| 2.4 Training camps at the championships | 100 000 | - | 7.4 Release of provisions | - | 554 |
| 2.5 Refereeing (examinations, seminars, bonuses) | 470 000 | 235 061 | | | |
| 2.6 Aid to the Federations | 480 000 | 260 542 | | | |
| 2.7 J/C World Championships | 120 000 | 145 890 | 8. IOC / Tokyo 2020 | 202 200 | 178 182 |
| 2.8 Seniors/veterans World Championships | 30 000 | - | 8.1 IOC subsidy to aid development | 67 200 | 65 345 |
| 2.9 World Cups, GP, CHZ | 75 000 | 49 756 | 8.2 IOC subsidy for Olympic Games 2020 ITOs costs | 135 000 | 112 837 |
| 2.10 Service providers | 100 000 | 36 041 | | 155 000 | 112 057 |
| | | 50 041 | A Deserve from the Olements Course | 15 000 000 | 12 (50 040 |
| 2.11 Athlete careers programme | 50 000 | - | 9. Revenue from the Olympic Games | 15 000 000 | 12 659 940 |
| 2.12 Confederation sports directors | 120 000 | 72 000 | 9.1 Third IOC Tokyo 2020 Olympics payment | | 1 229 938 |
| 2.13 Projects | 108 000 | 42 098 | | | |
| 3. Com/Mkt/TV | 2 792 000 | 1 219 295 | 10. Com/Mkt/TV | 80 000 | 19 536 |
| 3.1 Video portal/Digital content/Website | 300 000 | 139 175 | 10.1 Escrime magazine | 55 000 | 19 536 |
| 3.2 Magazines | 150 000 | 67 905 | 10.2 Sponsorship | - | - |
| 3.3 Communication | 60 000 | 41 116 | 10.3 Television rights | 25 000 | - |
| 3.4 Marketing | 80 000 | 35 761 | | | |
| 3.5 Events | 505 000 | 110 822 | | | |
| 3.6 Service providers | 176 000 | 154 857 | | | - |
| 3.7 Specific projects | - | - | H | | |
| 3.8 TV Broadcast (Eurosport, CNN) | 1 521 000 | 669 658 | | | |
| 3.8.1 TV broadcast - exchange rate difference | | | <u> </u> | | |
| 4. Tokyo Olympics 2020 | 1 291 373 | 529 801 | | | |
| | | | | | |
| 4.1 Rooms (final payments) | 110 373 | 41 683 | | | |
| 4.2 Tickets (final payments) | 22 000 100 000 | - | | | |
| 4.3 Executive Committee and personnel expenses for travel to Tokyo 4.4 Olympic Games (ITOs, other costs) | 309 000 | 78 776 255 953 | | | |
| 4.5 Promotion for Tokyo (films, school, website, promotion during the | | | | | |
| event, innovations, displays, spectator experience) | 700 000 | 145 700 | | | |
| 4.6 Press kits, promotional items | 50 000 | 7 689 | | | |
| 4 Bis Exceptional aid | 1 732 500 | 1 599 193 | | | |
| 4 Bis 1 Exceptional aid to Lebanese Federation | 30 000 | 30 000 | | | |
| 4 Bis 2 Exceptional aid for confederations webinars | 30 000 | 24 748 | | | |
| 4 Bis 3 Exceptional aid for pandemic-related measures, organisation of W0 | 1 340 000 | 1 219 949 | | | |
| 4 Bis 4 Exceptional aid for athletes, equipment vouchers | 332 500 | 324 496 | | | |
| 4. Ter Expenses from previous years | | 22 743 | | | |
| SUBTOTAL | 12 128 873 | 8 146 353 | SUBTOTAL | 20 400 200 | 20 776 372 |
| 12. Expense surplus | 8 271 327 | 12 630 019 | 11. Expense surplus | - | - |
| TOTAL | 20 400 200 | 20 776 372 | TOTAL | 20 400 200 | 20 776 372 |

| FINANCIAL STATEMENTS (REVENUE AND EXP | | | | EMBER 2021 | |
|--|-------------|-------------------------------|---|-------------|--------------|
| | | <u>ISS FRANCS ((</u> ENSES | _HF) | REVI | ENUE |
| | Budget 2021 | Expenses 2021 | | Budget 2021 | Revenue 2021 |
| 1. Administration and Finance | 3 010 000 | 2 967 976 | 5. Donations | 5 000 000 | 6 534 500 |
| 1.1 Payroll expenses | 1 480 000 | 1 418 664 | 5.1 Donations by the President (USD 7m) | 5 000 000 | 6 534 500 |
| 1.2 Operating expenses | 475 000 | 415 000 | | | |
| 1.3a Organisation of the Congress (total payable by the FIE) | | 259 197 | | | |
| 1.3 b Congress participation by the President of each NF in the Congress | 400 000 | 185 483 | | | |
| 1.3c Pandemic measures for congress | | 144 155 | | | |
| 1.4 Bureau and Executive Committee | 190 000 | 163 155 | 6. Federations | 68 000 | 53 082 |
| 1.5 Executive Committee and personnel expenses for travel to the WCH | 50 000 | 48 202 | 6.1 Paid-up Federation annual fees | - | - |
| 1.6 Commissions and Councils | 50 000 | 4 011 | 6.2 Paid organisation fees | 28 000 | - |
| 1.7 Antidoping | 310 000 | 187 953 | 6.3 International licences | - | 24 676 |
| 1.8 Foreign exchange losses | - | - | 6.4 Referee examination fees | - | - |
| 1.9 Financial expenses (bank transfer fees) | 25 000 | 15 588 | 6.4 Other revenue | 40 000 | 28 406 |
| 1.10 Depreciation & Amortisation | 15 000 | 23 516 | | | |
| 1.11 Provisions/Losses on receivables | 15 000 | 103 049 | | | |
| 1.11 Provision for holidays and overtime 2021 and previous financial years | | 68 058 | | | |
| 2. Sport | 3 303 000 | 1 739 288 | 7. Finances and provisions | 50 000 | 78 452 |
| 2.1 Subsidies to the confederations | 240 000 | 240 000 | 7.1 Interest | 50 000 | 4 247 |
| 2.2 Equipment for the Federations | 600 000 | 557 339 | 7.2 Foreign exchange gain | - | 46 785 |
| 2.3 Schools, training for Fencing Masters | 810 000 | 100 561 | 7.3 Income from previous years | - | 26 866 |
| 2.4 Training camps at the championships | 100 000 | - | 7.4 Release of provisions | - | 554 |
| 2.5 Refereeing - bonuses | 470 000 | 235 061 | | | |
| 2.6 Aid to the Federations | 480 000 | 260 542 | | | |
| 2.7 J/C World Championships | 120 000 | 145 890 | 8. IOC / Tokyo 2020 | 202 200 | 178 182 |
| 2.8 Seniors/veterans World Championships | 30 000 | - | 8.1 IOC subsidy to aid development | 67 200 | 65 345 |
| 2.9 World Cups, GP, CHZ | 75 000 | 49 756 | 8.2 IOC subsidy for Olympic Games 2020 ITOs costs | 135 000 | 112 837 |
| 2.10 Service providers | 100 000 | 36 041 | | | |
| 2.11 Athlete careers programme | 50 000 | - | 9. Revenue from the Olympic Games | 15 000 000 | 12 659 940 |
| 2.12 Confederation sports directors | 120 000 | 72 000 | 9.1 Third IOC Tokyo 2020 Olympics paymen | | 1 229 938 |
| 2.13 Projects | 108 000 | 42 098 | | | |
| 3. Com/Mkt/TV | 2 792 000 | 1 219 295 | 10. Com/Mkt/TV | 80 000 | 19 536 |
| 3.1 Video portal/Digital content/Website | 300 000 | 139 175 | 10.1 Escrime magazine | 55 000 | 19 536 |
| 3.2 Magazines | 150 000 | 67 905 | 10.2 Sponsorship | - | - |
| 3.3 Communication | 60 000 | 41 116 | 10.3 Television rights | 25 000 | - |
| 3.4 Marketing | 80 000 | 35 761 | | 20 000 | |
| 3.5 Events | 505 000 | 110 822 | | | |
| 3.6 Service providers | 176 000 | 154 857 | 11. Other revenue (reserve) | | |
| 3.7 Specific projects | - | | | | |
| 3.8 TV Broadcast (Eurosport) | 1 521 000 | 669 658 | | | |
| 3.8.1 TV broadcast - exchange rate difference | 1.521.000 | | | | |
| 4. Tokyo Olympics 2020 | 1 291 373 | 529 801 | | | |
| 4. 1 Rooms (final payments) | 1 291 373 | 41 683 | | | |
| | 22 000 | 41 085 | | | |
| 4.2 Tickets (final payments) 4.3 Executive Committee and personnel expenses for travel to Tokyo | 100 000 | 78 776 | | | |
| 4.4 Olympic Games (ITOs, other costs) | 309 000 | 255 953 | | | |
| 4.5 Promotion for Tokyo (films, school, website, promotion during the event, | 700 000 | 145 700 | | | |
| innovations, displays, spectator experience) | | | | | |
| 4.6 Press kits, promotional items | 50 000 | 7 689 | | | |
| 4 Bis Exceptional aid | 1 732 500 | 1 599 193 | | | |
| 4 Bis 1 Exceptional aid to Lebanese Federation | 30 000 | 30 000 | | | |
| 4 Bis 2 Exceptional aid to confederations' webinars | 30 000 | 24 748 | | | |
| 4 Bis 3 Exceptional aid for pandemic-related measures, organisation of WC, GP, WCH | 1 340 000 | 1 219 949 | | | |
| 4 Bis 4 Exceptional aid for athletes, equipment vouchers | 332 500 | 324 496 | | | 1 |
| 4. Ter Expenses from previous years | | | | | |
| SUBTOTAL | 12 128 873 | 8 123 611 | | | |
| | | - | | | |
| 12. Expense surplus | 8 271 327 | 12 630 019 | | | |
| TOTAL | 20 400 200 | 20 753 629 | TOTAL | 20 400 200 | 20 753 629 |